

# **Company Calendar & Task Manager**



# **Fliksoft Technologies Private Limited**

#221, 3rd Floor, 7th Main, HRBR 2nd Block, Kalyan Nagar, Bangalore - 560043, INDIA. Phone: +91-73-49-146513, +91 80 416 50555, Email: <a href="mailto:sales@fliksoft.com">sales@fliksoft.com</a>

	© 2016 Fliksoft Technologies Private Limited All rights reserved.
_	Tally 9, Tally9, Tally.ERP, Tally.ERP 9, Shoper, Shoper 9, Shoper POS, Shoper HO, Shoper 9 PO
S	hoper 9 HO, TallyDeveloper, Tally Developer, Tally. Developer 9, Tally.NET, Tally Development
	Environment, Tally Extender, Tally Integrator, Tally Integrated Network, Tally Service Partner,
	cademy & Power of Simplicity are either registered trademarks or trademarks of Tally Solutions F
	India and/or other countries. All other trademarks are properties of their respective owners. Versi
Lta. ir	Fliksoft Technologies Private Limited /Company Calendar and Task Manager/1.0/May 2013

# **Company Calendar & Task Manager**

# Introduction

Businesses use Tally.ERP 9 for most of their ERP needs and would like to also use for task management and reminders. It would be useful for the users to track the tasks, holidays, tax reminders, payment reminders.

By using this Calendar module you will be able to bring up the holidays, tasks and reminders assigned for the day in the choice of your language. Any year calendar can be viewed and updated using this calendar module. The tax calendar can also be prepared by defining the tax due date reminders. Admin will be able to view all the tasks assigned for the users in view mode only.

#### Important!

As a best practice it is advisable to take back up your company data before installing the Add-on

#### **Setup Guide:**

1. Activate the Add-on

For Tally.ERP 9 Series A version lower than Release 3.2

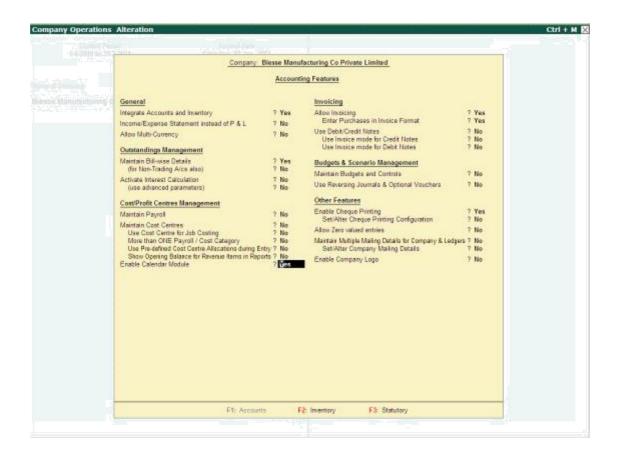
Go to Gateway of Tally > F11: Features > Accounting Features

Set "Yes" to the options "Enable Company Calendar & Task Manager"


For Tally.ERP 9 Series A Release 3.2 and above

Go to Gateway of Tally > F11: Features > Add-on Features

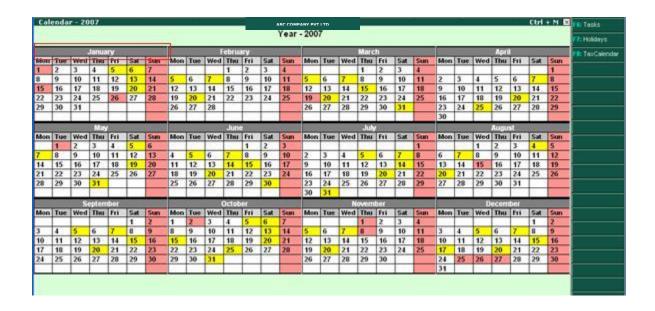
Set "Yes" to the options "Enable Company Calendar & Task Manager"



#### Option of calendar in Tally.ERP 9 screen



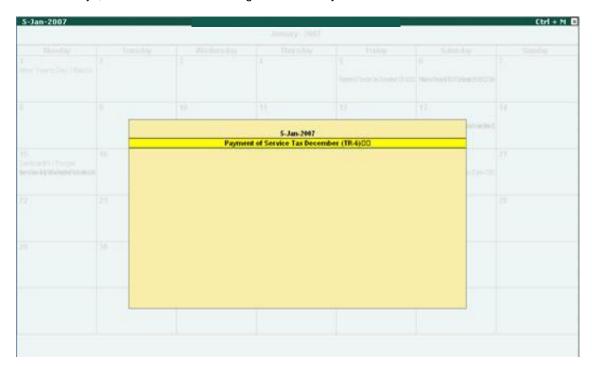
1. Double Click to bring up the Month calendar



2. Double click on the date to bring up the holidays, tasks and reminders assigned for the day.



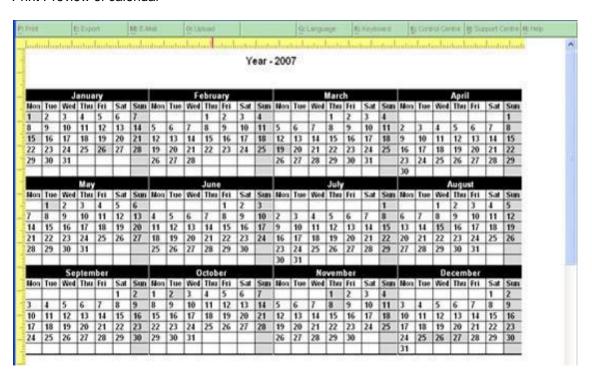
3. List of holidays, tasks and reminders assigned for the day



4. Calendar in the language of your choice



#### 5. Print Preview of calendar



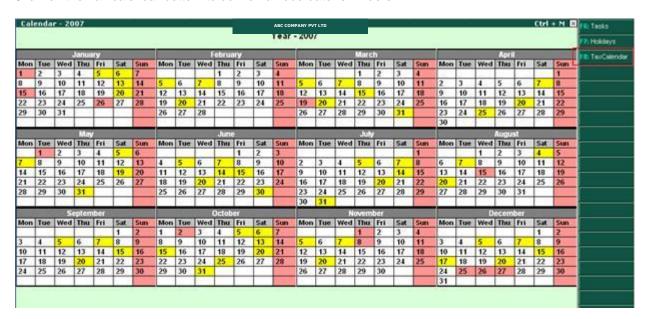
6. Click on Year button to change year



7. Input data for mentioning the date and description of holidays



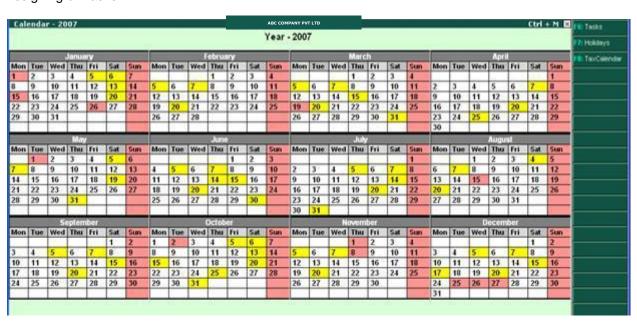
8. Click on the Tax calendar bottom to define Tax due date reminders




#### 9. Option to change the predefined due dates

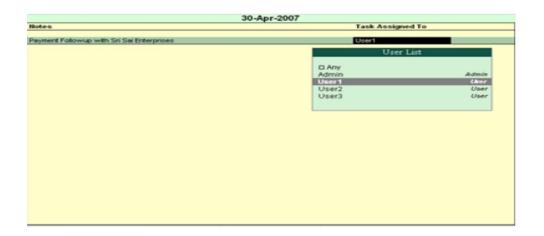


#### 10. Assigning of Tasks

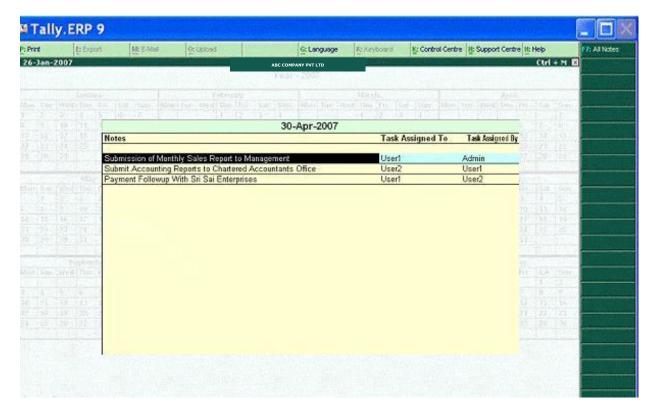


# 11. Assigning of reminders to date wise and user wise





12. Viewing of Tasks assigned to and assigned by though the admin ID.





### Which version/releases of Tally.ERP 9 does the add-on support? This

add-on will work only with Tally.ERP 9 Series A, release 3.0 onwards.

## How will I get support for this add-on?

For any functional support requirements please do write to us on <a href="mailto:support@fliksoft.com">support@fliksoft.com</a> or call us at +91-73-49-146513

# If I need some enhancement / changes to be incorporated for the add-on, whom should I contact?

Please share detailed write-up & screen shots (if any) of your additional requirements over email and we will revert to you within next 24 business hours.

#### Will new features added be available to us?

We offer one year availability of all support and new features free of cost. After one year, nominal subscription cost will be applicable to you to continue to get free support and updates.

### What will happen after one year?

20% of the MRP will be charged in case free support and updates will be required by you.

#### How to configure the add-ons?

Contact your Tally Partner or Tally Service Partner. Alternatively, visit our website <a href="http://www.tallysolutions.com/website/html/solutions/how-to-configure.php">http://www.tallysolutions.com/website/html/solutions/how-to-configure.php</a> where you can find documents on how to configure add-ons.